

Slate Stone

This attractive paving stone — with its relatively smooth surface, geological banding, slightly rounded edge, refined grain and textured top — is reminiscent of the look and feel of a natural-cut flagstone. Slate Stone is a superb selection for driveways, walkways, patios and outdoor rooms.

The larger format 15x15 Slate Stone is great for step treads, pool coping and as a border to the Slate Stone Combo.

Stocked Colors:

See page 2 for color swatches and list of stocked colors.

*Solid Colors only available in 15x15 Slate Stone Shapes.



Shown: Cream-Brown-Charcoal Slate Stone (distressed) installed in an ashlar pattern.



Slate Stone (distressed)

4 Stone Package 5.90" x 5.90" 5.90" x 8.90" 8.90" x 8.90" 8.90" x 11.90"



Slate Circle (distressed)

Up to 11.25' diameter

Slate Stone	60 mm
Size (in inches)	(see left)
Sq Ft per Stone	varies
Stones per Sq Ft	varies
Sq Ft per Pallet	127
Stones per Pallet	300
Weight per Stone	varies
Weight per Pallet	3350 lbs

80 mm Slate Stone available as a special order

Slate Circle	60 mm
Size (in inches)	(see left)
Sq Ft per Stone	varies
Stones per Sq Ft	varies
Sq Ft per Pallet	108
Stones per Pallet	252
Weight per Stone	varies
Weight per Pallet	3300 lbs

For custom color options contact your Angelus Sales Representative at:

(951) 328-9115 or (805) 485-1137

For more information on Related Pavers & Walls Products visit: AngelusPavingstones.com



Joint Sand



5x15 Slate Stone (distressed) 4 Stone Package 14.76" x 14.76"

15x15 Slate Stone	60 mm
Size (in inches)	(see left)
Sq Ft per Stone	1.51
Stones per Sq Ft	0.67
Sq Ft per Pallet	91
Stones per Pallet	60
Weight per Stone	41
Weight per Pallet	2510 lbs

SLATE STONE

Distressed Blended Colors (swatches shown in Slate Stone)







CREAM - TERRACOTTA - BROWN



GRAY - CHARCOAL



GRAY - MOSS - CHARCOAL



SAND - STONE - MOCHA



TUSCAN

Solid Colors (swatches shown in Antique Cobble I) *available only in 15x15 Slate Stone and 6x9 Slate Stone





CHARCOAL


MOCHA





Slate Stone 6x9 Herringbone


100% Slate Stone B





Slate Stone 6x9 Herringbone 45°


100% Slate Stone B





15 x 15 Slate Stone Runner

100% 15 x 15 Slate Stone




Approximate scale: 1/4 in. = 1 ft.



15 x 15 Slate Stone 45° Runner

100% 15 x 15 Slate Stone




Approximate scale: 1/4 in. = 1 ft.



15 x 15 Slate Stone Stack


100% 15 x 15 Slate Stone





15 x 15 Slate Stone 45° Runner


100% 15 x 15 Slate Stone





Slate Stone 45° Ashlar

73% Slate Stone Combo, 27% 15 x 15 Slate Stone





SLATE STONE CIRCLE - 60mm

5 Stone Package

Slate Stone has an embossed top with a distressed chamfer creating a rough chiseled edge.



Center
9 per pallet
1 per circle



Small Circle 9 per pallet 8 per circle



Medium Circle 18 per pallet 17 per circle



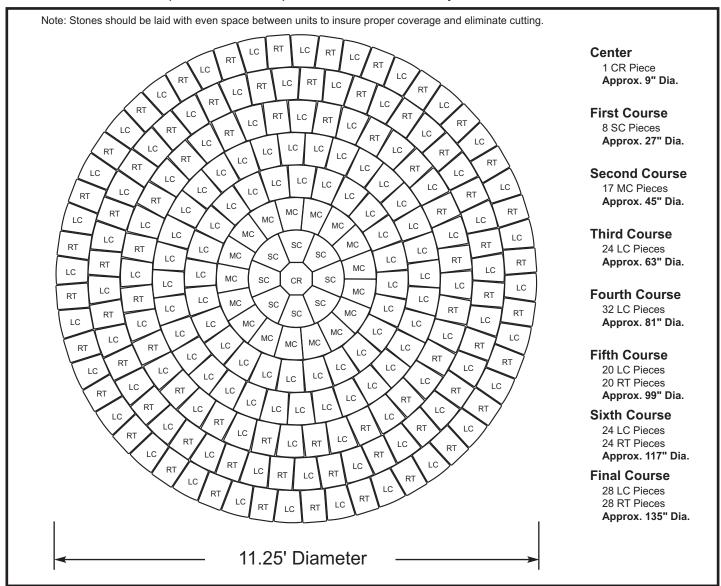
Large Circle 135 per pallet 128 per circle



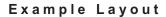
Rectangle 81 per pallet 72 per circle

Approximate square feet per pallet.......108

The circle uses 98 sq. ft. and a full pallet consists of 9 layers of material.



3435 Riverside Avenue Rialto, CA 92316 Phone (951) 328-9115 Fax (951) 321-0115 4575 East Vineyard Ave.
Oxnard, CA 93036
Phone (805) 485-1137 Fax (805) 983-7697






Slate Stone Combo Ashlar

100% Slate Stone Combo


(Note: This is a representative layout and may not use all pieces from a pallet. Ashlar layouts by nature are very random.)





Slate Stone Pattern 8


17% Stone A, 26% Stone B, 19% Stone C, 38% Stone D





Slate Stone Pattern 8 - 45°

17% Stone A, 26% Stone B, 19% Stone C, 38% Stone D





Slate Stone Random

73% Slate Stone Combo, 27% 15 x 15 Slate Stone

